

ENERGY EFFICIENCY & CONSERVATION PROGRAM OPTIONS

PRESENTED BY:

Rick Luna Director, Technology & Product Innovation

April 21, 2022

Informational Update



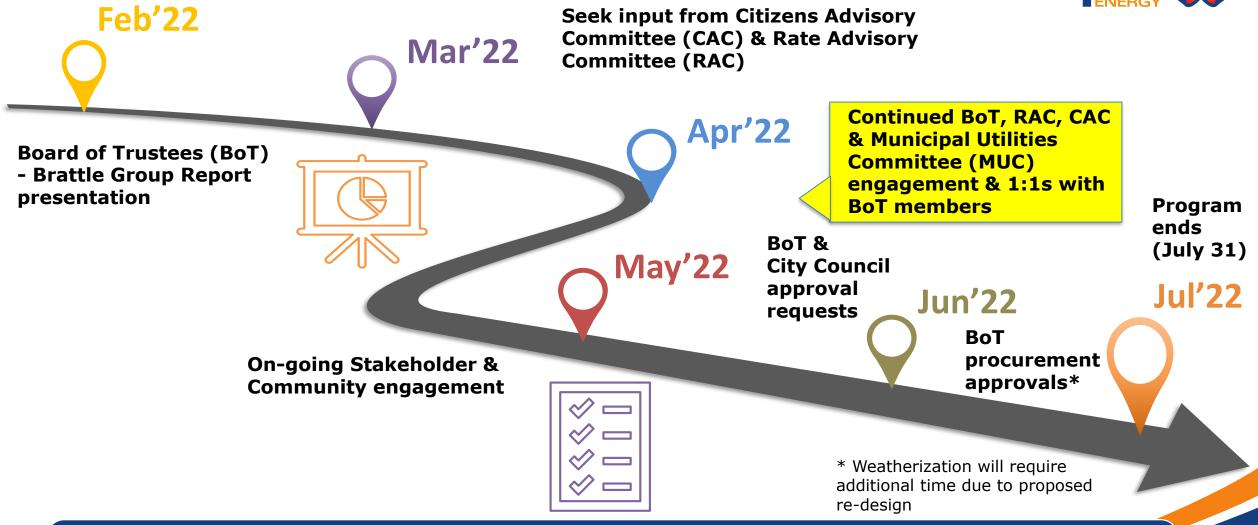


- TIMELINE
- KEY DECISION POINTS
- PRESENT OPTIONS FOR CONSIDERATION
- DISCUSSION & FEEDBACK

Our objective today is to present options for a new Energy Efficiency & Conservation program.

WORKSTREAMS IN-FLIGHT





Workstreams are building toward a summer decision on the Energy Efficiency & Conservation program.

KEY DECISION POINTS FEEDBACK RECEIVED

- Over the last month, we've received feedback from engagements with:
 - Board of Trustees
 - Rate Advisory Committee
 - Citizens Advisory Committee
- Based on this feedback, we created two options to guide the decision on building an aligned, comprehensive program.

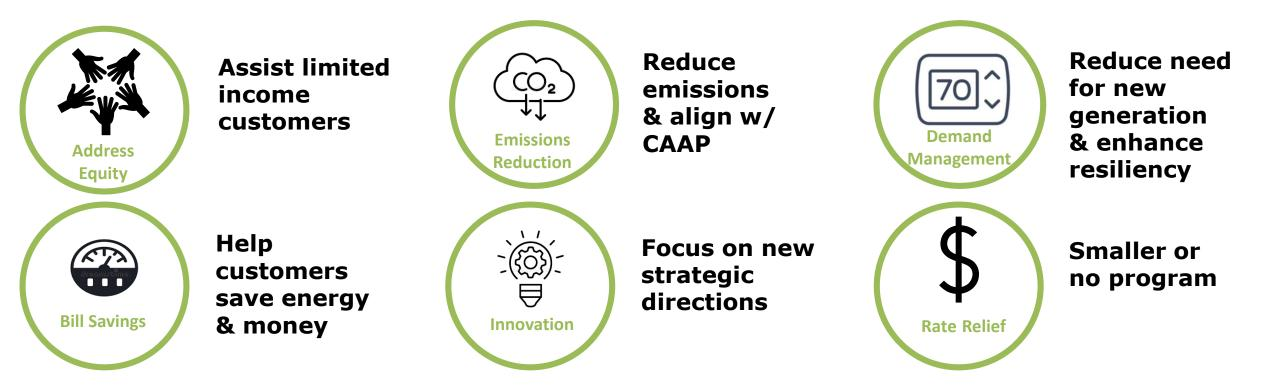
While ending the program is an option, we believe based on feedback so far that the Board is supportive of a program of some scale moving forward.





PROGRAM GOALS POTENTIAL FOCUS AREAS

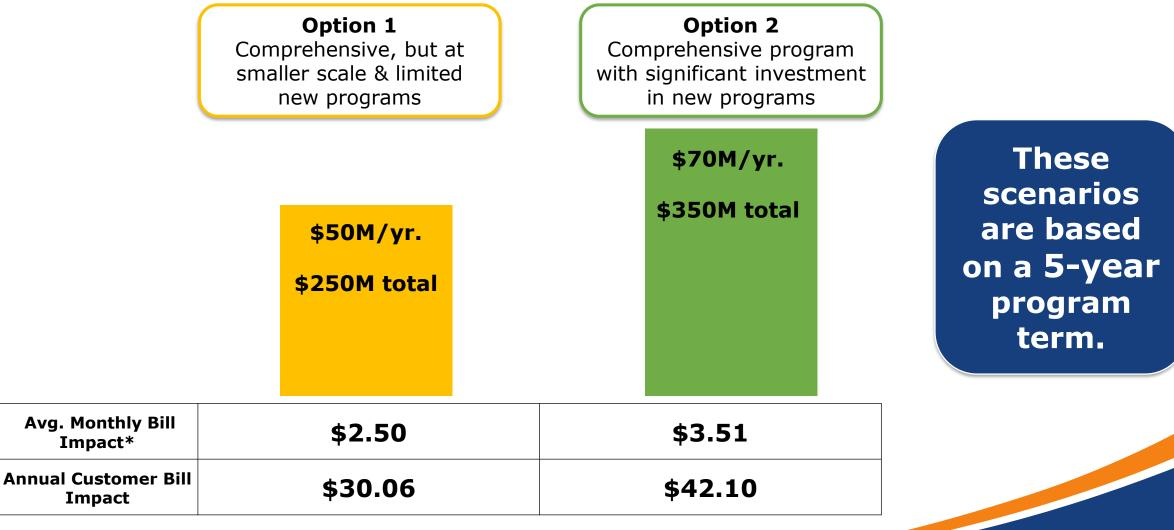




The goals are important in driving the design, metrics & outcomes for the overall program.

PROGRAM OPTIONS FUNDING LEVELS





Based on estimated bill impact from average residential bill of 1,048 kWh per month.

* Bill impact projections are based on the FY23 budget & subject to change.

PROGRAM DESIGN ALIGNING PROGRAMS TO GOALS



Existing Programs

Potential New Programs

Program Categories	Option 1 \$50M	Option 2 \$70M
Weatherization	✓	\checkmark
Energy Efficiency	✓	\checkmark
Demand Response	✓	\checkmark
Traditional Solar Rebates		
Multifamily Weatherization	\checkmark	\checkmark
Targeted Low-Income Programs	\checkmark	\checkmark
Educational/ Behavioral Programs	✓	\checkmark
EV Charging Programs	✓	\checkmark
Non-Traditional Solar Options*		\checkmark
Battery Storage		\checkmark
Electrification		

*Non-Traditional Solar Options would include community solar & other programs that lower the barrier for entry to solar.

ESTIMATED BUDGETS

These are estimated budgets by program category over the 5-year term.



All figures based on a 5 year program.



PROGRAM OUTCOMES BENEFITS SUMMARY



		Option 1	Option 2
Demand Reduction	(70 [^])	• 265 MW of incremental demand reduction	• 410 MW of incremental demand reduction
Energy Savings*		• 0.70% of energy savings per year	• 1.00% of energy savings per year
Emissions**		• 1.2 million tons of avoided carbon	• 1.85 million tons of avoided carbon
Equity		 16,000 homes & 10,400 multifamily units weatherized 	• 16,000 homes & 20,000 multifamily units weatherized
Systems Benefits***		• \$475M in lifetime avoided fuel & capacity costs	• \$665M in lifetime avoided fuel & capacity costs

All figures based on a 5 year program.

*Energy savings as a percentage of annual electric sales.

** Emissions are based on FY22 emissions factors. Avoided figures based on cumulative emission reductions over the 5-year program.

*** Based on achieving a 1.90 Utility Cost Test (UCT) score over the life of the program.

FINAL THOUGHTS

Whichever option we select...

- We are committed to starting fresh & focusing on the future.
- We will be transparent about the cost of the program & enhance communication on how much customers are paying for it.
- Program flexibility is key. A 5-year plan allows us to be nimble as our industry, technology & customer expectations rapidly evolve.
- We will build in a check-in at year 3 to ensure we're on the right path & make adjustments as needed.



OPEN DISCUSSION & FEEDBACK



Thank You



APPENDIX

ENGAGEMENT UPDATE FEEDBACK RECEIVED SO FAR



Date	Group	Feedback
4/2022	Citizens Advisory Committee (CAC)	 Supportive of continuing with a new program Take opportunity to rebrand program as something new and increase awareness Supportive of weatherization for low income customers
3/2022	Rate Advisory Committee (RAC)	 Need additional transparency on program cost Demonstrate the value of the program with comprehensive metrics Support for weatherization program for low income customers
3/2022	Citizens Advisory Committee (CAC)	 Show customers their savings from adopting efficiency measures Include renters in weatherization & other programs
8/2020	Environment Texas	 Reduce electricity demand by 1.5%/year & reduce peak demand by 940 MWs by 2030 Generate solar on 100,000 roofs by 2030 & 300,000 by 2050 Continue to support local solar, including rebates for commercial & industrial properties, the SolarHost leasing program & community solar Continue & expand traditional energy efficiency programs, including weatherization
6/2020	Sierra Club/ Optimal Energy	 Commit to 1.5% annual electric savings, 0.8% annual gas savings, 940 MW of coincident peak savings, & 1.8 million metric tons of CO2 savings over 10 years Continue traditional EE programs, including weatherization Expand support for solar programs, including rebates, SolarHostSA, & the additional community solar programs accessible to limited income customers Invest in control of customer assets and/or energy storage systems (stationary batteries, EVs and thermal storage)

PROGRAM SCALE RELATIVE TO HISTORICAL SPEND



\$ in Millions

